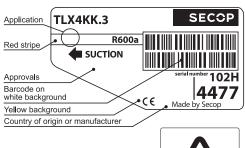


TLX4KK.3 High Energy-optimized Compressor R600a 220-240V 50Hz

General	
Code number	102H4477
Approvals	EN 60335-2-34 with Annex AA
Compressors on pallet	125

Application

	LE	3P
Hz	50	60
°C	-35 to -10	-
V	198 - 254	-
°C	60 (70)	-
°C	105 (115)	-
	°C V °C	50 °C -35 to -10 V 198 - 254 °C 60 (70)





Cooling requirements

Frequency	Hz					S		
Application		LBP		HBP	LBP	60 мвр	HBP	O F1
32°C		S	-	-	-	-	-	
38°C		S	-	-	-	-	-	
43°C		S	-	-	-	-	-	F ₂
Remarks on application:				·	·			-

- = Static cooling normally sufficient
- O = Oil cooling
- $F_1 = Fan \text{ cooling } 1.5 \text{ m/s}$
 - (compressor compartment temperature equal to ambient temperature)
- F_2 = Fan cooling 3.0 m/s necessary
- SG = Suction gas cooling normally sufficent
- = not applicable in this area

Motor

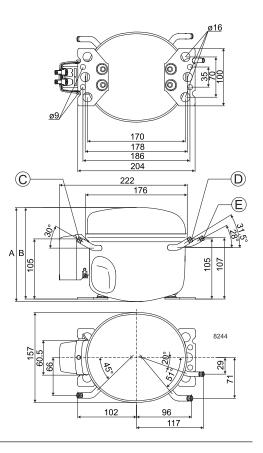
Motor type		RS	CR
LRA (rated after 4 sec. UL984), HST LST	А	-	1.2
Cut in Current, HST LST	A	-	5.1
Resistance, main start winding (25°C)	Ω	61.0	19.0

Design

Displacement	cm ³	4.01
Oil quantity (type)	cm ³	180 (mineral)
Maximum refrigerant charge	g	150
Free gas volume in compressor	cm ³	1790
Weight without electrical equipment	kg	8.2

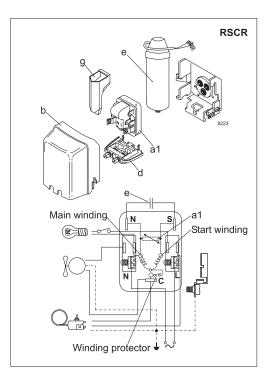
Dimensions

Height	mm	A 173
		B 169
		B1 –
		B2 –
Suction connector	location/I.D. mm angle	C 6.2 30°
	material comment	Copper Rubber plug
Process connector	location/I.D. mm angle	D 4.5 58°
	material comment	Copper Rubber plug
Discharge connector	location/I.D. mm angle	E 5.0 28°
	material comment	Copper Rubber plug
Oil cooler connector	location/I.D. mm angle	F –
	material comment	_
Connector tolerance	I.D. mm	±0.09, on 5.0 +0.12/+0.20
Remarks: Process connector b	ent to 58°	



EN 12900 Househo	;)	220V, 5	50Hz, R	C 4µF,	ePTC c	onsum	otion ind	cl., stati	c coolir	g							
Evap. temp in °C	-45	-40	-35	-30	-25	-23.3	-20	-15	-10	-6.7	-5	0	5	7.2	10	15	20
Capacity in W			20.5	31.8	44.5	49.2	58.9	75.5	94.7								
Power cons. in W			28.6	33.8	38.8	40.5	43.7	48.9	54.4								
Current cons. in A			0.23	0.24	0.25	0.26	0.27	0.28	0.30								
COP in W/W			0.72	0.94	1.15	1.22	1.35	1.55	1.74								
ASHRAE LBP 220V. 50Hz, RC 4uF, ePTC consumption incl., static cooling																	

ASHRAE LBP				220V, 5	OHZ, R	C 4µ⊦,	epic c	onsump	otion ind	ci., stati	c coolin	ig					
Evap. temp in °C	-45	-40	-35	-30	-25	-23.3	-20	-15	-10	-6.7	-5	0	5	7.2	10	15	20
Capacity in W			24.9	38.7	54.1	59.8	71.7	92.0	115								
Power cons. in W			28.6	33.8	38.8	40.5	43.7	48.9	54.4								
Current cons. in A			0.23	0.24	0.25	0.26	0.27	0.28	0.30								
COP in W/W			0.87	1.14	1.40	1.48	1.64	1.88	2.12								



Accessories for	TLX4KK.3 Figure Code number Test conditions			EN 12900/ CECOMAF	ASHRAE	
PTC starting device	6.3 mm spade connectors		103N0016	Condensing temperature	55°C	55°C
	4.8 mm spade connectors	a1	103N0021	Ambient temperature	32°C	32°C
ePTC starting device	4.8 mm spade connectors		103N0050	Suction gas temperature	32°C	32°C
Cover		b	103N2010	Liquid temperature	no subcooling	32°C
Cord relief		d	103N1010			
Run capacitor 4 µF	6.3 mm spade connectors		117-7117	Mounting accessories		Code number
(compulsory)	4.8 mm spade connectors	e	117-7119	Bolt joint for one comp.	Ø: 16 mm	118-1917
Protection screen for P	ТС	g	103N0476	Bolt joint in quantities	Ø: 16 mm	118-1918
				Snap-on in quantities	Ø: 16 mm	118-1919

Secop accepts no responsibility for possible errors in catalogs, brochures, and other printed material. Secop reserves the right to alter its products without notice. This also applies to products already on order provided that such alterations can be made without subsequential changes being necessary to specifications already agreed. All trademarks in this material are the property of the respective companies. Secop and the Secop logotype are trademarks of Secop GmbH. All rights reserved. www.secop.com