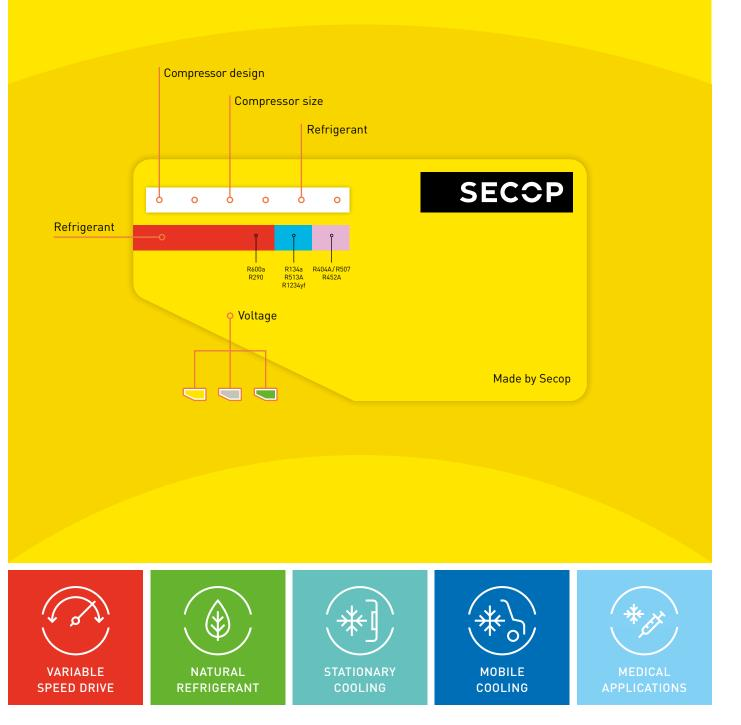
Secop strives to be the first choice for partners searching for leading-edge refrigeration solutions and premium customer experience.

Secop is committed to delivering advanced refrigeration compressors and controls, offering customers tailored sustainable solutions for light commercial, battery-driven, and special cooling applications.

KEY TO COMPRESSOR TYPE DESIGNATION



www.secop.com

Sustainable Cooling Solutions

SECOP

KEY TO AC COMPRESSOR TYPE DESIGNATION

D/T/D/N/E/S/C Sories

P/T/D/N/F/							2								5	
1		b		Z				3		4		6				
Compressor	Protector location Internal External		Optimization level				Compressor size		A DOMESTIC		Code letter					
Compressor design	PTC Relay LST HST	PTC	Relay			Low (- Standard -)	→ High			Capacity at rating point	Displacement	Application range please refer to data sheet for details	Refrigerant	igerant for starting characteristics	Generation
Ρ						Eal	Semi-direct intake				20 30 35 50		C = LBP CL = LBP CM = LBP	R22 R404A/R507 R22		
т							S					2.5, 3, 4 4.5, 4.8, 5 5.7, 6, 6.5 7, 7.5, 8 8.7, 9, 10	CN = LBP/MBP CNL = LBP D = HBP	R290 R290 R22	NOTE: Starting characteristics	Blank → first
D	L	T	Т			Epj	t or direct ke	Y ^{albl}	Xaj			4, 4.8 5.7, 6.5 7.5, 8.7 9.4, 10	DL = HBP DN = HBP F = LBP/(MBP) FT = LBP tropical	R404A/R507, R407C R290 R134a R134a	Specific conditions cannot be used at the same time Blank →	generation .1 →
N			F	L	Blank		Semi-direct or c intake			Uª]		5.2, 5.5, 5.7 6, 6.1, 7, 7.3 8.0, 8.4, 8.8, 9 10, 11, 12.6 13, 13.3, 15	G = LBP/MBP/HBP GH = Heat pump GHH = Heat pump optimized	R134a R134a	universal (principal rule) K = LST characteristics	updated first generatior .2 → second
F	R											6 7.5 8.5 10 11	K = LBP/(MBP) KT = LBP/(MBP) tropical MF = MBP MK = MBP	R600a R600a R134a R600a	(capillary tube) X = HST characteristics (expansion valve)	generation .3 → third generation
S	С		С			E	Direct intake					10 12 15 18 21	ML = MBP MN = MBP S = LBP/HBP (service)	R404A/R507 R290	$S \rightarrow$ Specific conditions (refer to data sheet)	$.4 \rightarrow$ fourth generation
G	S						Semi-direct intake					18 21 26 34	ST = LBP tropical (service)	R426A R401A/R401B R409A/R409B R426A R401A/R401B R409A/R409B		

S = Semi-direct intake Blank Standar E = Energy-optimized Y = High energy-optimized +

) = Run capacitor compulsory

X = High energy-optimized ++

U = High energy-optimized +++

b) = Run capacitor optional

Variable Speed Compressors

	1		2		3	
	Compressor		Optimization level		Compressor size	
Compressor design			Displacement	A pli sh		
	DLV				4.0 5.7	F
	NLV		Blank		8.0 10 12.6	C M C
	SLV			E	12 15 18	C M

	4	5	6	
Application range please refer to data sheet for details	Refrigerant	Code letter for starting characteristics	Generation	
F = LBP/(MBP) K = LBP/(MBP) CL = LBP ML = MBP CN = LBP/MBP CNL = LBP MN = MBP	R134a R600a R404A/R507 R404A/R507 R290 R290 R290	Blank → universal (principal rule) K = LST characteristics (capillary tube) X = HST characteristics (expansion valve)	Blank \rightarrow first generation .1 \rightarrow updated first generation .2 \rightarrow second generation	

- 1 The first letter of the denomination (P, T, D, N, F, S, or G) indicates the compressor series. LV or V means variable speed compressor. **1b** The second letter for fixed speedcompressors indicates motor
- protection placing.
 L, E, Y, X and U mean different energy optimization steps. S means semi direct suction. On all these mentioned types the indicated suction connector has to be used. Using the wrong connector as suction connector will lead to reduced capacity and efficiency.
- **3** A number indicates the displacement in cm³, but for PL compressors the number indicates the nominal capacity. The letter after the displacement indicates which refrigerant must be
- used as well as the field of application for the compressor. 4 LBP (Low Back Pressure) indicates the range of low evaporating temperatures, typically -10°C down to -35°C or even -45°C, for use in freezers and refrigerators with freezer compartments. MBP (Medium Back Pressure) indicates the range of medium evapo rating temperatures, typically -20°C up to 0°C, such as in cold cabinets, milk coolers, ice machines and water coolers. HBP (High Back Pressure) indicates high evaporating temperatures, typically -5°C up to +15°C, such as in dehumidifiers and some liquid coolers. T as extra character indicates a compressor intended for tropical application. This means high ambient temperatures and capability of working with more unstable power supply. 5 The next letter in the compressor denomination provides information on
- the starting torque. If, as principal rule, the compressor is intended for LST (Low Starting Torque) and HST (High Starting Torque), the place is left empty.


The starting characteristics depend on the electrical equipment chosen. K indicates LST (capillary tube and pressure equalization during standstill) and X indicates HST (expansion valve or no pressure equalization).

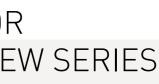
6 The final letter (separated by a dot) mentions the generation of the compressor.

KEY TO AC COMPRESSOR TYPE DESIGNATION – K-SERIES

KEY TO AC COMPRESSOR TYPE DESIGNATION – NEW SERIES

K-Series	1 2 3 4 5		6	group			
-Series	Н	Х	К	12	А	т	example
							Group#6: Nor A 220–240 V E 115–127 V G 220–240 V 208–230 V T 200–240 V
						startin A LBF N LBF	#5: Application, g characteristic P, LST P/(MBP), LST P/MBP, LST
				$ \rightarrow $		•	acement in cm han 20 have to
			$ \rightarrow $		#3: Com (-Series		design y KAPPA)
		$ \rightarrow $		#2: Perf (, X, Z, A t			ency $ ightarrow$ Superio
	\rightarrow		#1: Refr R600a, G	rigerant for R134	, ia		





KEY TO DC COMPRESSOR TYPE DESIGNATION

KEY TO MEDICAL COMP
TYPE DESIGNATION

1	2	2	3		4	5
Compressor design	Compres Capacity at rating point	ssor size Displacement	Application range please refer to data sheet for details	Refrigerant	Special features (optional, can be used in combination)	Generation
BD (P/T-Housing)	35 50 80 100 250 350		CN = LBP/MBP	R290	-AUTO = automotive -VSD = variable speed drive -HD = heavy duty (can handle extreme vibrations)	Blank → first
BD (Micro)		1.4	CL = LBP F = LBP/MBP/(HBP) GH = (LBP/MBP)/HBP	R404A/507 R134a R134a/R1234yf R134a	 -B = bus-optimized (optimized for rough vehicle motions) -AM = aftermarket (optimized for aftermarket appliances) 	generation .2 → second generation .3 →
BDN (Nano)	45 50		K = LBP/MBP/(HBP)	R600a	–A = automotive	.3 → third generation
PBC- (Micro)		1.4				
PBC- (P-Housing)		2.0 2.5				

The first letter of the denomination indicates compressor series.

For BD Micro compressors a number indicates the displacement in cm³, but for BD Nano and BD compressors based on P/T housing the number indicates the nominal 2 capacity.

3 The letter after the displacement indicates which refrigerant must be used as well as the field of application for the compressor.

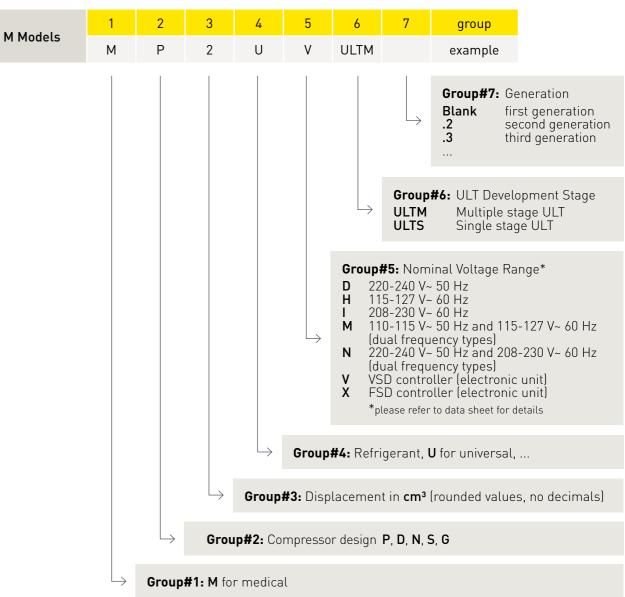
LBP (Low Back Pressure) indicates the range of medium evaporating temperatures, typically -10°C down to -35°C or even -45°C. MBP (Medium Back Pressure) indicates the range of medium evaporating temperatures, typically -20°C up to 0°C. HBP (High Back Pressure) indicates high evaporating temperatures, typically -5°C up to +15°C. R134a or R134a/R1234yf \rightarrow F: BD Compressors with denominations ending with F are primarily designed for low evaporating temperatures (LBP/MBP) but will also work with high evaporating temperatures (HBP).

R134a \rightarrow GH: Compressors with denominations ending with GH are designed for high evaporating temperatures (HBP).

 $R290 \rightarrow CN$: Compressors with denominations ending with CN are designed for low evaporating temperatures (LBP) and medium evaporating temperatures (MBP).

R404A/R507 \rightarrow **CL**: Compressors with denominations ending with CL are primarily designed for low evaporating temperatures (LBP). **R404A/R507** \rightarrow **CL**: Compressors for R600a have denominations ending with CL are primarily designed for low evaporating temperatures (LBP). **R404A/R507** \rightarrow **CL**: Compressors for R600a have denominations ending with K after the number for displacement or capacity. They are primarily designed for low evaporating temperatures (LBP/MBP) but will also work with high evaporating temperatures (HBP). The next letter in the compressor denomination provides information on special features the BD compres sor offers.

5 The final letter (separated by a dot) mentions the generation of the compressor.



RESSOR

12 international partners for advanced developments

33 laboratories located in Aus

Germany, Slovakia, China, US, and Turkey

180 R&D engineers and technicians

440 patents globally

50+ countries with customer support

WE SUPPORT



Since 2011 Secop has been committed to the UN Global Compact corporate responsibility initiative and its principles in the areas of human rights, labor, the environment and anticorruption

SECOP GROUP: AROUND THE WORLD

Flensburg

Atlanta

Flensburg

Claté Moravce

Tianjin

Tianjin

Secop is the expert for advanced hermetic compressor technologies and cooling solutions in commercial refrigeration. We develop high performance stationary and mobile cooling solutions for leading international commercial refrigeration manufacturers and are the first choice when it comes to leading hermetic compressors and electronic controls for refrigeration solutions for light commercial and DC-powered applications.

Secop has a long track record of successful projects to adopt energy efficient and green refrigerants that feature innovative solutions for both compressors and control electronics.

- Flensburg: Sales and R&D Turin: Sales Gleisdorf: R&D
- Zlaté Moravce: R&D, Logistics and Manufacturing
- 😗 Tianjin: Sales, R&D, Logistics and Manufacturing
- Atlanta: Sales, R&D and Logistics



Secop GmbH · Mads-Clausen-Str. 7 · 24939 Flensburg, Germany · Tel: +49 461 4941 0 · www.secop.com

Secop accepts no responsibility for possible errors in catalogs, brochures, and other printed material. Secop reserves the right to alter its products without notice. This also applies to products already on order provided that such alterations can be made without subsequential changes being necessary to specifications already agreed. All trademarks in this material are the property of the respective companies. Secop and the Secop logotype are trademarks of Secop GmbH. All rights reserved.

SECOF